


# SF801 THRU SF806

#### SUPER FAST GLASS PASSIVATED RECTIFIERS Reverse Voltage – 100 to 600 V Forward Current – 8.0 A

#### FEATURES

- High current capability
- Low forward voltage drop
- Low power loss, high efficiency
- High surge capability
- High temperature soldering guaranteed
- Mounting position: any



### MAXIMUM RATINGS AND ELECTRICAL CHARACTERISTICS

Ratings at 25  $^\circ C$  ambient temperature unless otherwise specified

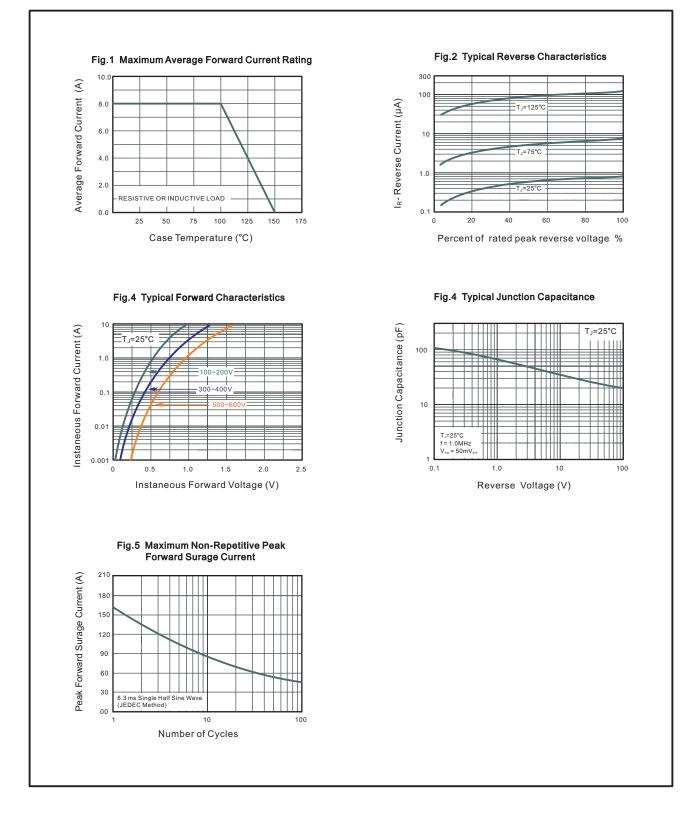
CHARACTERISTICS	TO-251	SF801VS	SF802VS	SF803VS	SF804VS	SF805VS	SF806VS	Units			
CHARACTERISTICS	TO-252	SF801DS	SF802DS	SF803DS	SF804DS	SF805DS	SF806DS				
Maximum Recurrent Peak Reverse Voltage	$V_{\text{RRM}}$	100	200	300	400	500	600	V			
Maximum RMS voltage	V <sub>rms</sub>	70	140	210	280	350	420	V			
Maximum DC Blocking Voltage	$V_{\text{DC}}$	700	200	300	400	500	600	V			
Maximum Average Forward Rectified Current	I <sub>F(AV)</sub>			8	.0			А			
Peak Forward Surge Current,8.3ms Single Half Sine-wave Superimposed on Rated Load (JEDEC method)	I <sub>FSM</sub>	160									
Max Instantaneous Forward Voltage at 8 A DC	V <sub>F</sub>	70	V								
Maximum DC Reverse Current T <sub>a</sub> = 25°C at Rated DC Reverse Voltage T <sub>a</sub> =125°C	I <sub>R</sub> 1 300										
Typical Junction Capacitance f=1MHz,4V DC	C <sub>j</sub> 45										
Typical Thermal Resistance <sup>(1)</sup>	$R_{\theta JA}$	15									
Maximum Reverse Recovery Time <sup>(2)</sup>	t <sub>rr</sub>	35									
Operating Junction Temperature Range	Tj	Гj -55 ~ +150									
Storage Temperature Range	T <sub>stg</sub>	-55 ~ +150									

(1) P.C.B. mounted with 10cm x 10cm x 1mm copper pad areas.

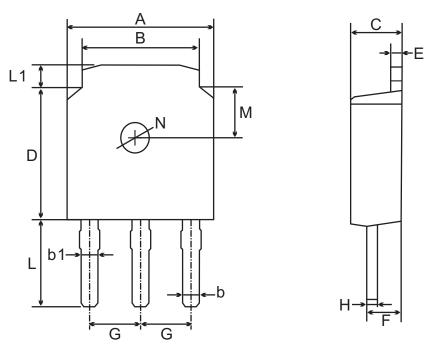
( 2 ) Measured with  $I_{\rm \scriptscriptstyle F}$  = 0.5 A,  $I_{\rm \scriptscriptstyle R}$  = 1 A,  $I_{\rm \scriptscriptstyle rr}$  = 0.25 A.

SF801 THRU SF806





## TO-251(D-PAK) Package Outline Dimensions



### TO-251(I-PAK) mechanical data

ι	JNIT	A	В	b	b1	С	D	Е	F	G	н	L	L1	М	Ν
	max	6.7	5.5	0.8	0.9	2.5	6.3	0.6	1.8	2.29	0.55	4.3	1.2	1.8	1.3
mm	min	6.3	5.1	0.3	0.76	2.1	5.9	0.4	1.3	TYPICAL	0.45	3.9	0.8	TYPICAL	TYPICAL
mi	max	264	217	31	35	98	248	24	71	90	22	169	47	71	51
mil	min	248	201	12	30	83	232	16	51	TYPICAL	TYPICAL 18 154 31		TYPICAL	TYPICAL	

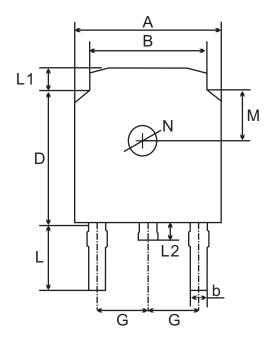
## Important Notice and Disclaimer

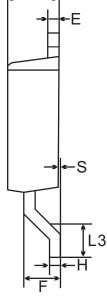
Jingdao Microelectronics reserves the right to make changes to this document and its products and specifications at any time without notice. Customers should obtain and confirm the latest product information and specifications before final design, purchase or use.

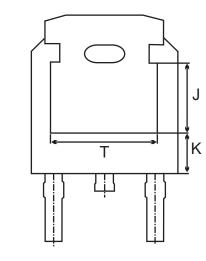
Jingdao Microelectronics makes no warranty, representation or guarantee regarding the suitability of its products for any particular purpose, not does Jingdao Microelectronics assume any liability for application assistance or customer product design. Jingdao Microelectronics does not warrant or accept any liability with products which are purchased or used for any unintended or unauthorized application.

No license is granted by implication or otherwise under any intellectual property rights of Jingdao Microelectronics. Jingdao Microelectronics products are not authorized for use as critical components in life support devices or systems without express written approval of Jingdao Microelectronics.









TO-252(D-PAK) mechanical data

U	Π	А	В	b	С	D	Е	F	G	Н	L	L1	L2	L3	S	М	Ν	J	К	Т
mm	max	6.7	5.5	0.8	2.5	6.3	0.6	1.8	2.29	0.55				1.75		1.8 TYPICAL	1.3 TYPICAL	3.16 ref.	1.80 ref.	4.83 ref.
	min	6.3	5.1	0.3	2.1	5.9	0.4	1.3	TYPICAL	0.45	2.7	0.8	0.6	1.40	0.0					
mil	max	264	217	31	98	248	24	71	90	22	122	47	39	69	4	71	51	124	71	190
	min	248	201	12	83	232	16	51	TYPICAL	18	106	31	24	55	0	TYPICAL	TYPICAL	ref.	ref.	ref.

# Important Notice and Disclaimer

Jingdao Microelectronics reserves the right to make changes to this document and its products and specifications at any time without notice. Customers should obtain and confirm the latest product information and specifications before final design, purchase or use.

Jingdao Microelectronics makes no warranty, representation or guarantee regarding the suitability of its products for any particular purpose, not does Jingdao Microelectronics assume any liability for application assistance or customer product design. Jingdao Microelectronics does not warrant or accept any liability with products which are purchased or used for any unintended or unauthorized application.

No license is granted by implication or otherwise under any intellectual property rights of Jingdao Microelectronics. Jingdao Microelectronics products are not authorized for use as critical components in life support devices or

systems without express written approval of Jingdao Microelectronics.